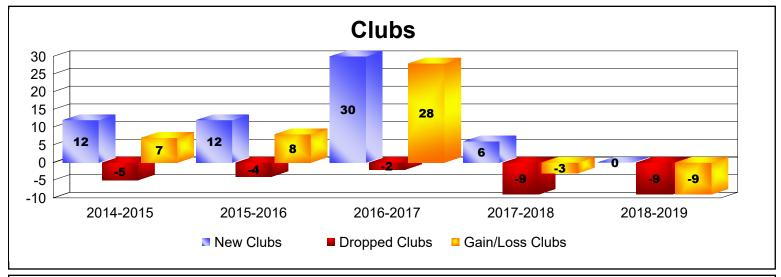
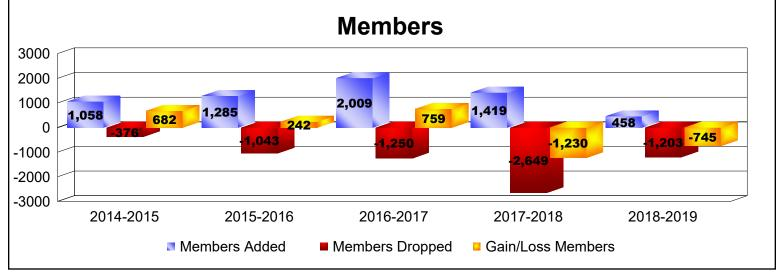
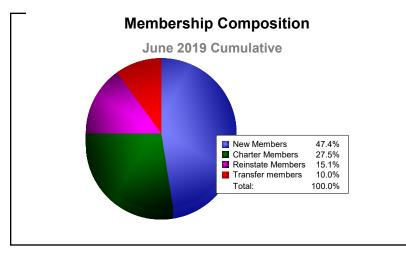
District 382

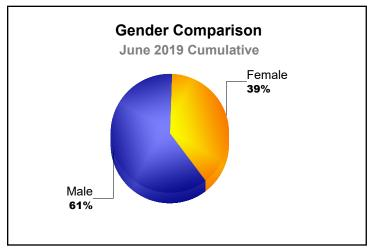
As of June 2019 Cumulative

| Year | New Clubs | Dropped Clubs | Gain/ Loss Clubs | New Members | Charter Members | Reinstate Members | Transfer Members | Total Member Added | Total Members Dropped | Gain/ Loss Members |
|-----------|--------------|------------------|------------------------|----------------|--------------------|----------------------|---------------------|--------------------------|-----------------------------|--------------------------|
| 2014-2015 | 12 | -5 | 7 | 526 | 502 | 3 | 27 | 1058 | -376 | 682 |
| 2015-2016 | 12 | -4 | 8 | 624 | 534 | 113 | 14 | 1285 | -1043 | 242 |
| 2016-2017 | 30 | -2 | 28 | 706 | 1123 | 150 | 30 | 2009 | -1250 | 759 |
| 2017-2018 | 6 | -9 | -3 | 894 | 322 | 158 | 45 | 1419 | -2649 | -1230 |
| 2018-2019 | 0 | -9 | -9 | 217 | 126 | 69 | 46 | 458 | -1203 | -745 |
| Average | 12 | -6 | 6 | 593 | 521 | 99 | 32 | 1246 | -1304 | -58 |









MBR0065 Page 1 of 1 10/23/2019 1:29:20PM